# NPN Epitaxial Silicon Transistor

# BC546 / BC547 / BC548 / BC549 / BC550

### Features

- Switching and Amplifier
- High–Voltage: BC546,  $V_{CEO} = 65 \text{ V}$
- Low-Noise: BC549, BC550
- Complement to BC556, BC557, BC558, BC559, and BC560

#### **ABSOLUTE MAXIMUM RATINGS**

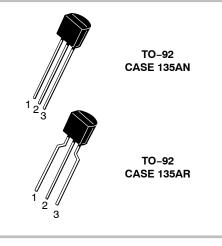
Parameter	Symbol	Value	Unit
Collector-Base Voltage BC546 BC547 / BC550 BC548 / BC549	V <sub>CBO</sub>	80 50 30	V
Collector-Emitter Voltage BC546 BC547 / BC550 BC548 / BC549	V <sub>CEO</sub>	65 45 30	V
Emitter–Base Voltage BC546 / BC547 BC548 / BC549 / BC550	V <sub>EBO</sub>	6 5	V
Collector Current (DC)	I <sub>C</sub>	100	mA
Collector Power Dissipation	P <sub>C</sub>	500	mW
Junction Temperature	TJ	150	°C
Storage Temperature Range	T <sub>STG</sub>	-65 to +150	°C

Stresses exceeding those listed in the Maximum Ratings table may damage the device. If any of these limits are exceeded, device functionality should not be assumed, damage may occur and reliability may be affected.

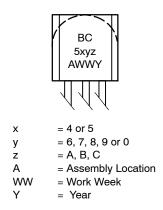


## **ON Semiconductor®**

#### www.onsemi.com



### MARKING DIAGRAM



#### ORDERING INFORMATION

See detailed ordering and shipping information on page 4 of this data sheet.

# BC546 / BC547 / BC548 / BC549 / BC550

Symbol		Parameter	Test Condition	Min.	Тур.	Max.	Units
I <sub>CBO</sub>	Collector Cut-off Current		$V_{CB} = 30 \text{ V}, \text{ I}_{E} = 0$			15	nA
h <sub>FE</sub>	DC Current Gain		V <sub>CE</sub> = 5 V, I <sub>C</sub> = 2 mA	110		800	
V <sub>CE</sub> (sat) Collector-Emitter Saturation Voltage		I <sub>C</sub> = 10 mA, I <sub>B</sub> = 0.5 mA		90	250	mV	
			$I_{\rm C}$ = 100 mA, $I_{\rm B}$ = 5 mA		250	600	
V <sub>BE</sub> (sat)	BE(sat) Base-Emitter Saturation Voltage		I <sub>C</sub> = 10 mA, I <sub>B</sub> = 0.5 mA		700		mV
			$I_{\rm C}$ = 100 mA, $I_{\rm B}$ = 5 mA		900		
V <sub>BE</sub> (on)	V <sub>BE</sub> (on) Base-Emitter On Voltage		$V_{CE} = 5 \text{ V}, I_{C} = 2 \text{ mA}$	580	660	700	mV
			$V_{CE} = 5 \text{ V}, I_{C} = 10 \text{ mA}$			720	
f <sub>T</sub>	Current Gain Bandwidth Product		$V_{CE}$ = 5 V, I <sub>C</sub> = 10 mA, f = 100 MHz		300		MHz
C <sub>ob</sub>	Output Capacitance		V <sub>CB</sub> = 10 V, I <sub>E</sub> = 0, f = 1 MHz		3.5	6.0	pF
C <sub>ib</sub>	Input Capacitance		$V_{EB} = 0.5 \text{ V}, I_{C} = 0, f = 1 \text{ MHz}$		9		pF
NF	Noise Figure	BC546 / BC547 / BC548	$\label{eq:VCE} \begin{array}{l} V_{CE} = 5 \; V, \; I_C = 200 \; \mu A, \\ f = 1 \; kHz, \; R_G = 2 \; k\Omega \end{array}$		2.0	10.0	dB
		BC549 / BC550			1.2	4.0	
		BC549	$V_{CE} = 5 \text{ V}, \text{ I}_{C} = 200 \mu\text{A}, \\ \text{R}_{G} = 2  \text{k}\Omega, \text{ f} = 30 \text{ to } 15000 \text{ MHz}$		1.4	4.0	
		BC550			1.4	3.0	

### **ELECTRICAL CHARACTERISTICS** ( $T_C = 25^{\circ}C$ unless otherwise noted)

Product parametric performance is indicated in the Electrical Characteristics for the listed test conditions, unless otherwise noted. Product performance may not be indicated by the Electrical Characteristics if operated under different conditions.

#### h<sub>FE</sub> CLASSIFICATION

Classification	А	В	С
h <sub>FE</sub>	110 ~ 220	200 ~ 450	420 ~ 800

## BC546 / BC547 / BC548 / BC549 / BC550

**TYPICAL PERFORMANCE CHARACTERISTICS** 

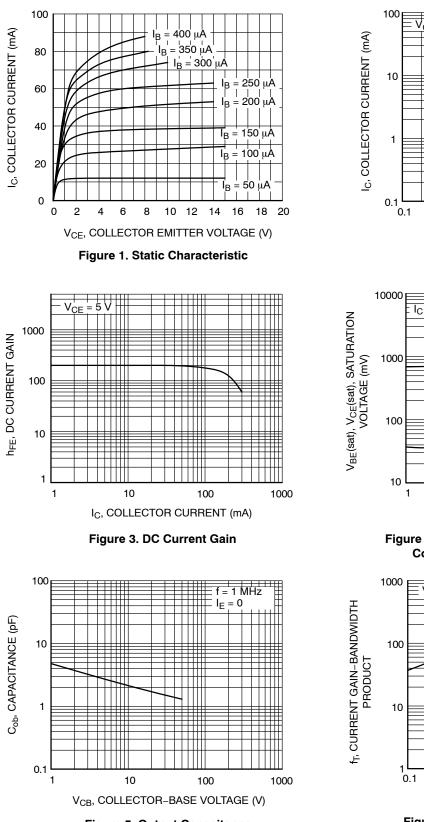


Figure 5. Output Capacitance

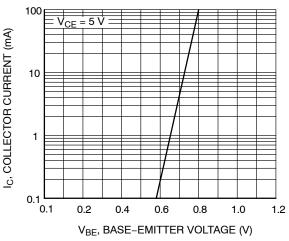


Figure 2. Transfer Characteristics

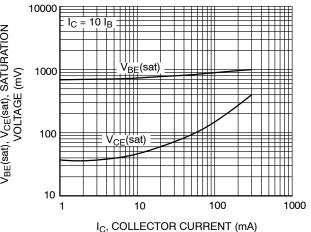


Figure 4. Base–Emitter Saturation Voltage and Collector–Emitter Saturation Voltage

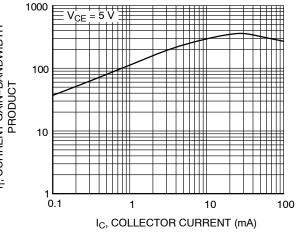


Figure 6. Current Gain Bandwidth Product

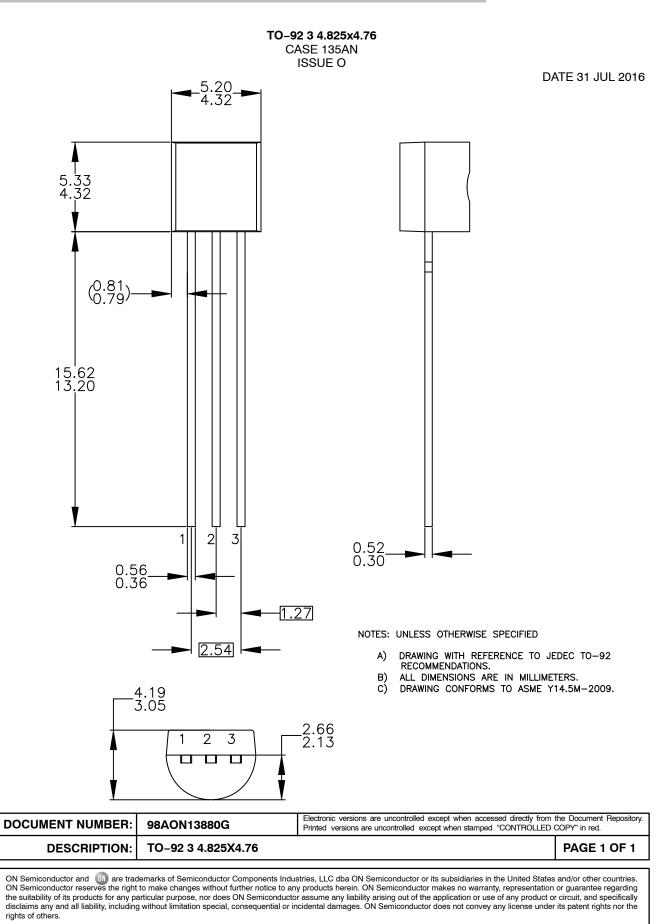
## BC546 / BC547 / BC548 / BC549 / BC550

#### **ORDERING INFORMATION**

Part Number	Marking	Package	Packing Method <sup>†</sup>
BC546ABU	BC546A	TO-92-3 (Pb-Free)	10000 / Bulk Bag
BC546ATA	BC546A	TO-92-3 (Pb-Free)	2000 / Ammo Pack
BC546BTA	BC546B	TO-92-3 (Pb-Free)	2000 / Ammo Pack
BC546BTF	BC546B	TO-92-3 (Pb-Free)	2000 / Tape & Reel
BC546CTA	BC546C	SOT-23 (Pb-Free)	2000 / Ammo Pack
BC547ATA	BC547A	TO-92-3 (Pb-Free)	2000 / Ammo Pack
BC547B	BC547B	TO-92-3 (Pb-Free)	10000 / Bulk Bag
BC547BBU	BC547B	TO-92-3 (Pb-Free)	10000 / Bulk Bag
BC547BTA	BC547B	TO-92-3 (Pb-Free)	2000 / Ammo Pack
BC547BTF	BC547B	SOT-23 (Pb-Free)	2000 / Tape & Reel
BC547CBU	BC547C	TO-92-3 (Pb-Free)	10000 / Bulk Bag
BC547CTA	BC547C	TO-92-3 (Pb-Free)	2000 / Ammo Pack
BC547CTFR	BC547C	TO-92-3 (Pb-Free)	2000 / Tape & Reel
BC548BU	BC548	TO-92-3 (Pb-Free)	10000 / Bulk Bag
BC548BTA	BC548B	SOT-23 (Pb-Free)	2000 / Ammo Pack
BC548CTA	BC548C	TO-92-3 (Pb-Free)	2000 / Ammo Pack
BC549BTA	BC549B	TO-92-3 (Pb-Free)	2000 / Ammo Pack
BC549BTF	BC549B	TO-92-3 (Pb-Free)	2000 / Tape & Reel
BC549CTA	BC549C	SOT-23 (Pb-Free)	2000 / Ammo Pack
BC550CBU	BC550C	TO-92-3 (Pb-Free)	10000 / Bulk Bag
BC550CTA	BC550C	SOT-23 (Pb-Free)	2000 / Ammo Pack

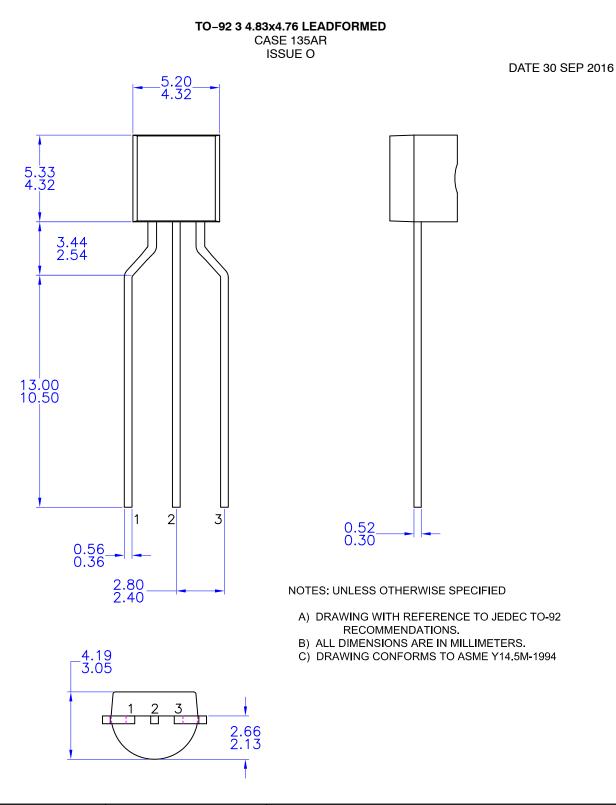
†For information on tape and reel specifications, including part orientation and tape sizes, please refer to our Tape and Reel Packaging Specifications Brochure, BRD8011/D.





© Semiconductor Components Industries, LLC, 2019





DOCUMENT NUMBER:	98AON13879G Electronic versions are uncontrolled except when accessed directly from the Document Repository. Printed versions are uncontrolled except when stamped "CONTROLLED COPY" in red.				
DESCRIPTION:	TO-92 3 4.83X4.76 LEADFORMED		PAGE 1 OF 1		
ON Semiconductor and 🕅 are trademarks of Semiconductor Components Industries. LLC dba ON Semiconductor or its subsidiaries in the United States and/or other countries.					

ON Semiconductor and ware trademarks of Semiconductor Components Industries, LLC dba ON Semiconductor or its subsidiaries in the United States and/or other countries. ON Semiconductor reserves the right to make changes without further notice to any products herein. ON Semiconductor makes no warranty, representation or guarantee regarding the suitability of its products for any particular purpose, nor does ON Semiconductor assume any liability arising out of the application or use of any product or circuit, and specifically disclaims any and all liability, including without limitation special, consequential or incidental damages. ON Semiconductor does not convey any license under its patent rights nor the rights of others.

© Semiconductor Components Industries, LLC, 2019

ON Semiconductor and are trademarks of Semiconductor Components Industries, LLC dba ON Semiconductor or its subsidiaries in the United States and/or other countries. ON Semiconductor owns the rights to a number of patents, trademarks, copyrights, trade secrets, and other intellectual property. A listing of ON Semiconductor's product/patent coverage may be accessed at <u>www.onsemi.com/site/pdf/Patent-Marking.pdf</u>. ON Semiconductor reserves the right to make changes without further notice to any products herein. ON Semiconductor makes no warranty, representation or guarantee regarding the suitability of its products for any particular purpose, nor does ON Semiconductor assume any liability arising out of the application or use of any product or circuit, and specifically disclaims any and all liability, including without limitation special, consequential or incidental damages. Buyer is responsible for its products and applications using ON Semiconductor products, including compliance with all laws, regulations and safety requirements or standards, regardless of any support or applications information provided by ON Semiconductor. "Typical" parameters which may be provided in ON Semiconductor date sheets and/or specifications can and do vary in different applications and actual performance may vary over time. All operating parameters, including "Typicals" must be validated for each customer application by customer's technical experts. ON Semiconductor does not convey any license under its patent rights nor the rights of others. ON Semiconductor products are not designed, intended, or authorized for use a a critical component in life support systems or any FDA Class 3 medical devices or medical devices with a same or similar classification in a foreign jurisdiction or any devices intended for implantation in the human body. Should Buyer purchase or use ON Semiconductor houteds for any such unintended or unauthorized application, Buyer shall indemnify and hold ON Semiconductor and its officers, employees, subsidiaries

#### PUBLICATION ORDERING INFORMATION

#### LITERATURE FULFILLMENT:

#### TECHNICAL SUPPORT

ON Semiconductor Website: www.onsemi.com

Email Requests to: orderlit@onsemi.com

North American Technical Support: Voice Mail: 1 800–282–9855 Toll Free USA/Canada Phone: 011 421 33 790 2910 Europe, Middle East and Africa Technical Support: Phone: 00421 33 790 2910 For additional information, please contact your local Sales Representative

# **Mouser Electronics**

Authorized Distributor

Click to View Pricing, Inventory, Delivery & Lifecycle Information:

ON Semiconductor:

BC549BTABC546BTFBC546BTABC546BBUBC546CTABC549CBUBC547CBUBC550CBUBC547BTABC547BTFBC549BTFBC548ABC550BBC547TFBC547BBUBC547CTFRBC548CBUBC548BUBC546ABUBC550BTARBC550ABUBC548BTFBC548BTABC548BBUBC546BTFRBC550BBUBC548ATABC548BTFRBC549CTFRBC550CTABC547ATABC547BTARBC546ATABC550BC547BC549BBC547CTABC548BC548CTABC547BBC549CTABC546ATABC550BTABC549BBC547CTABC548BC548CTABC547BBC549CTABC546ABC550BTABC549